Brisbane Evidence-Based Language Test	

	Patient Name:
Clinician:	Address:
Date:	ID:

Detient News

Foundation Test

Subtests:

- Perceptual
- Auditory Comprehension
- Verbal Expression
- Reading
- Writing



SUBTEST SCORE	SCORE	COMMENTS	TOTAL
PERCEPTUAL	•		
1. Copying Gestures	/2		
2. Demonstrating Object Use from Pictures	/2		
3. Picture to Picture Matching (semantic links)	/5		/9
AUDITORY COMPREHENSION			
4. Yes/No Questions	/12		
5. Following Verbal Commands	/4		
6. Identifying pictures by description	/6		
7. Identifying objects by function	/2		/24
VERBAL EXPRESSION			
8. Automatic Speech	/1		
9. Sentence Completion	/2		
10. Personal/Orientation Questions	/4		
11. Repetition	/3		
12. Picture Naming	/2		
13. *Naming objects from the room	/3		/15
READING			
14. Single Word Reading	/2		/2
WRITING			
15. Drawing Completion	/1		
16. Simple Copying	/2		
17. Functional Writing	/2		/5

Total Foundation Level Brisbane EBLT Score	/55
Adapted Brisbane EBLT Total Score	
Adapted score: excluding hospital ward items If test is not administered at hospital bedside omit *Subtest 13 (which requires the naming of hospital ward objects) (note total possible test score is now 52)	/52



Presence of co	-	-	Nat	ure of impairment:			
-	_	🗌 No					
Premorbid Co	•	<u>. </u>	New Cognitive impa	irment:	Impacting on test	•	
L	Yes	🗆 No	□Yes □No		□Yes □No	□Sometim	ies
1 COPYING	GESTURI	ES					
'Copy what I'n	n doing.'	[Wave at pat	ient] 'Copy me.' [If requ	ired gently assist patie	nt to lift arm and w	/ave] 'Let's i	try the
next one." [Poi	int to nos	e] 'Copy me. '	,				
Pointing to no	se	Patient cop	ies – points to nose			/1	
Opening mout	:h	Patient cop	ies – opens mouth			/1	/2
2 GIVE STIN	/ULUS SL	IDE 1	DEMONSTRATING GEST	URES (Object Use) FR	OM PICTURES		
'Show me the	action th	at goes with	each picture. I'll do the	first one.'			
[Point to 'Ham	mer' and	l pretend to u	se a hammer] 'Now you	r turn.' [Point to KEY]			
If needed, physica			ur action in practice task (har	nmer) to demonstrate task	aim		
Кеу	Pret	ends to turn	key in lock			/1	
Toothbrush	Pret	ends to clean	teeth			/1	/2
3 GIVE STIN	AULUS SL	IDE 2	PICTURE to PICTURE (Semantic Links)			
			s goes best with the mid				
	-		ES and HANDS]. 'These g		our turn.'		
			e of target picture name in res				
Apple	Banana	. ,		Fruit (noun)		/1	
Saw	Scissors			Cutting tools		/1	
Мор	Tissue (Cleaning (ver	b)	/1	/3
'Now let's try	pictures	of actions'	[Verbs]				
Eating	Drinkin	g (left)		Consuming/ir	nbibing (verb)	/1	
Fencing	Boxing	(right)		Combat sport	s (noun)	/1	/2
							/5



Presence of Impairment

☐ Hearing impairment (mild / moderate / profound)
 ☐ Presence of hearing aids
 ☐ Left
 ☐ Right
 Impacting on test performance?
 ☐ Yes
 ☐ No

4 YES/NO QUESTIONS

'Answer these questions.' Patient can respond verbally via gesture or provide written response and still achieve correct score.

Is your name 'MARK'/ 'JAMES'? (male patients) (or)	'NO'		/1
Is your name 'EMMA'/ 'KATE'? (female patients)			
[CHOOSE INCORRECT PATIENT NAME]			
Is your name? [INSERT CORRECT FIRST NAME]	'YES'		/1
Are you a woman?	'YES' or 'NO'		/1
Are you a man?	'YES' or 'NO'		/1
Are we in Moscow? [INCORRECT]	'NO'		/1
Are we in? [INSERT CORRECT CITY/TOWN]	'YES'		/1/6
Is it night time?	'YES' or 'NO'		/1
Is this a hospital?	'YES' or 'NO'		/1
Are you in bed?	'YES' or 'NO'		/1/3
Do fish swim?	'YES'		/1
Is sugar salty?	'NO'		/1
Does 6 come before 3?	'NO'		/1/3
		TOTAL:	/12

5	FOL	LOW	ING	VERB	AL CO	MMA	NDS
---	-----	-----	-----	-------------	-------	-----	-----

'I'd like you to do what I say. If I say 'wave' you then...' [WAVE to demonstrate]. If required gently assist patient to lift arm and wave. 'Now your turn. I want you to...Smile.' (All components must be correct to achieve score)

CAN REPEAT COMMAND AGAIN ONCE However ask patient to RE-START their response from beginning.
--

1 Stage					
Close your eyes					
					/1
Point to the ceiling			(Point = ind	dication with	finger/ arm/ hand)
					/1/2
'These commands now get longer. Pleas					
NOTE - Score patient normally even if patient star 2 Stage	rts responding before you finish .	speaking (do n	not penalise)		
Touch your nose then point to the floor	(can use	the same or di	ifferent hands, thou	gh must com	plete in this order)
				-	/1
Point to me while shaking your head			(both actio	ns must be c	ompleted together)
			1		/1 /2
SCORING: Score target modality only (ignore unrelation				nses (purpos	eful
actions) = mark incorrect. (e.g. 'Point to the ceiling'	= patient pointed to ceiling <u>and</u>	floor = incorre	ct).		
6 GIVE STIMULUS SLIDE 3 IDENT	TIFYING PICTURES BY DES	CRIPTION			
'Point to the'					
Toilet Sign/Washroom Sign (N)	Points to Toilet Sign				/1
Boat (N)	Points to Boat				/1
'Now point to the one that'					
Slithers (V)	Points to Snake				/1
Sails (V)	Points to Boat				/1
'Now point to the one which'					
Is Poisonous (A)	Points to Snake				/1
Is Thorny (A)	Points to Rose				/1/6
7 IDENTIFYING OBJECTS BY FUNCTION					
'I would like you to point to some differen	nt body parts.'				
Point to where you would wear a hat		Head			/1
Point to a place where someone would us	sually wear a ring	Finger			/1/2
SCORING: Patient can indicate body part by showing					
	resence of Expressive Imp				rformance:
Expression	Dysarthria (mild / mod	· ·	Yes	□ No	Sometimes
Subtact requires items found at	Verbal dyspraxia (mild			□ No	Sometimes
the acute hospital bedside	Other condition <i>(e.g. dy</i>	spnonia)	🗆 Yes	□ No	Sometimes
8 AUTOMATIC SPEECH					
'Count from 1 to 10.' 'I'll start one, t	wo, three'				
4 5 6 7 8 9 10					14
					/1
9 SENTENCE COMPLETION 'Finish what I say. Boys and [Pause] GIF	RLS.' 'Now your turn.' '	lin and '			
Up and Doys and [Pause] Gr	□ 'AT 'EM' (or)				
	\Box 'COMING' (or)				
□ 'GO' (or)	□ 'RUNNING'				/1
Knife and 'FORK'					/1/2

10 PERSONAL/ ORIENTATION QUES	TIONS		
Tell me, what is your name?	As listed in medical chart	/1	
	First name scored only. Accept appropriate alternative e.g. 'Bob'		
What is your date of birth?	D, M, Y (any order)	/1	
What month is it now?	Current month	/1	
Who is your next of kin, or your	As listed in medical chart/as	/1	
closest relative?	per family report		/4

II REPETITION 'Repeat what I say...' (Score LANGUAGE component, not motor speech/other deficits) Book Impossible Uncharacteristically ____3

12 GI\	/E STIMULUS SLIDE 4	PICTURE NAMING	
'Look at t	these pictures.' [Point to	Car] 'What is this?'	
Car		utomobile/Sedan (if patient responds with ehicle' say 'Can you be more specific?')	/1
Toilet		WC (if patient responds with y 'Can you give me another word for it? ')	/1/2
13 NA	MING OBJECTS FROM R		

'Let's name so	ome items in the room.' [Point to item in room $ o$ BED]	'What's this called?'		
Bed	'Bed' (if patient responds with 'mattress/sheet' indicate more generally to the entire bed)		/1	
Chair	'Chair'		/1	
Pillow	'Pillow' ('cushion' = incorrect)		/1	/3



SCORING INSTRUCTIONS: Score READING language performance. Do not penalise for any visual or perceptual deficits (e.g. hemianopia). If required provide patient with an enlarged version of test items.

Presence	of Impaiı	rmer	nt		
	<u> </u>				

Presence of hemianopia? (mild / mod / severe)
 Presence of other visual impairment? ______

Impacting on Test Performance?					
Yes	□No	Sometimes			
□Yes	□No	Sometimes			

 14
 GIVE STIMULUS SLIDE 5
 SINGLE WORD READING


 'Read these words and then point to the body part. I'll do the first one. Watch me. If I point to this' [Point to word 'HAND'], 'You do this' [Point to your own HAND] 'Now your turn.' [Point to word 'EAR']

 EAR
 Patient points to their ear
 __/1

 NOSE
 Patient points to their nose
 __/1
 __/2

Writing		Dominant writing hand: Left Left Right Presence of hemiparesis impacting on writing ability? No Yes (mild / mod / severe)			
SCORING: Score WRITTEN LANGUAGE performance not upper limb motor performance. Patients may need to use their non-dominant hand.		Hand used for writing tasks: Left Right Unaffected dominant Hemparetic dominant Non-do Legibility of writing: Legible Partially Legible Illegible	ominant Unable		
15 GIVE WRITTEN RESPONSE FORM DRAWING COMPLETION					
'Look at this picture. Draw in the part that is missing.'					
Face (mouth)	Draws in mouth		/1		
SCORING: Response should indicate a general horizontal/curved shape located in general region under nose. Single line is acceptable. Do not penalise for motor weakness. Score based on understanding of concept only (awareness the mouth is missing).					

16 KEEP WRIT	TEN RESPONSE FORM	SIMPLE COPYING			
'Look at these.' [Point to '87' and 'man']. 'Copy them below.' SCORING: must be legible and spelt correctly = correct score.					
Give patient time to respond, however if patient clearly does not comprehend task, score 87 as incorrect and provide patient with answer (write in '87 'for patient). Then point to the second copying task (copying 'man') to initiate patient response.					
87	87			/1	
man (lower case or capitals = o		correct)		/1 /2	
17 KEEP WRITTEN RESPONSE FORM FUNCTIONAL WRITING					
'Write your full name here.' [Point to line below]					
Full name	First Name			/1	
	Second Name (surname)				



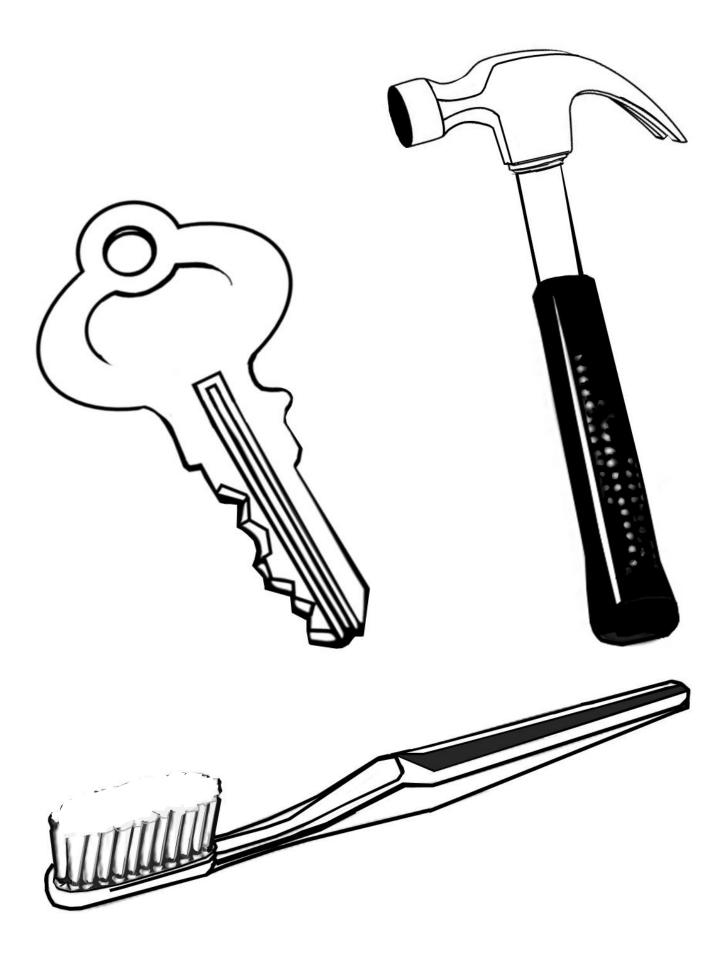
<u>Copy these</u>: **87 man**


Write your full name:

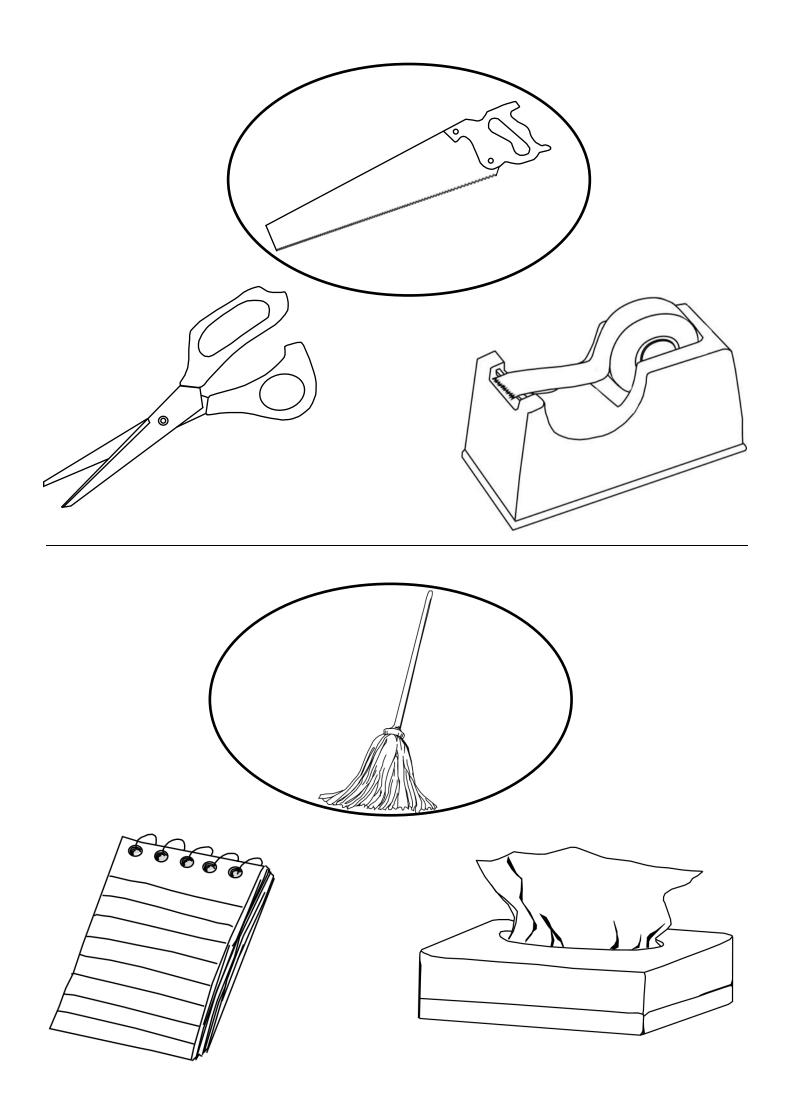


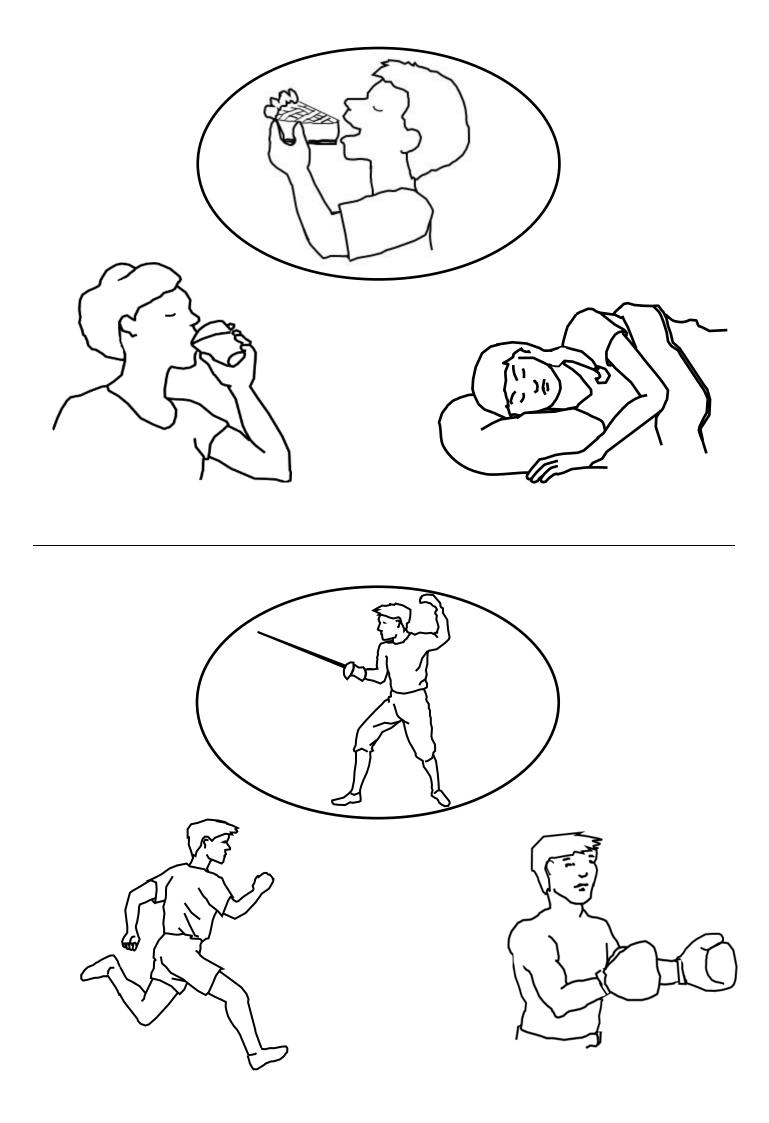
Stimulus Forms


Foundation Test














Reading – Stimulus Slide 5

Hand

Ear

Nose